

http://tunedin.net/ • @roundearth • adam@10up.com

Put a little Backbone in your WordPress





discover the minimal set of datauser interface (views and routes)

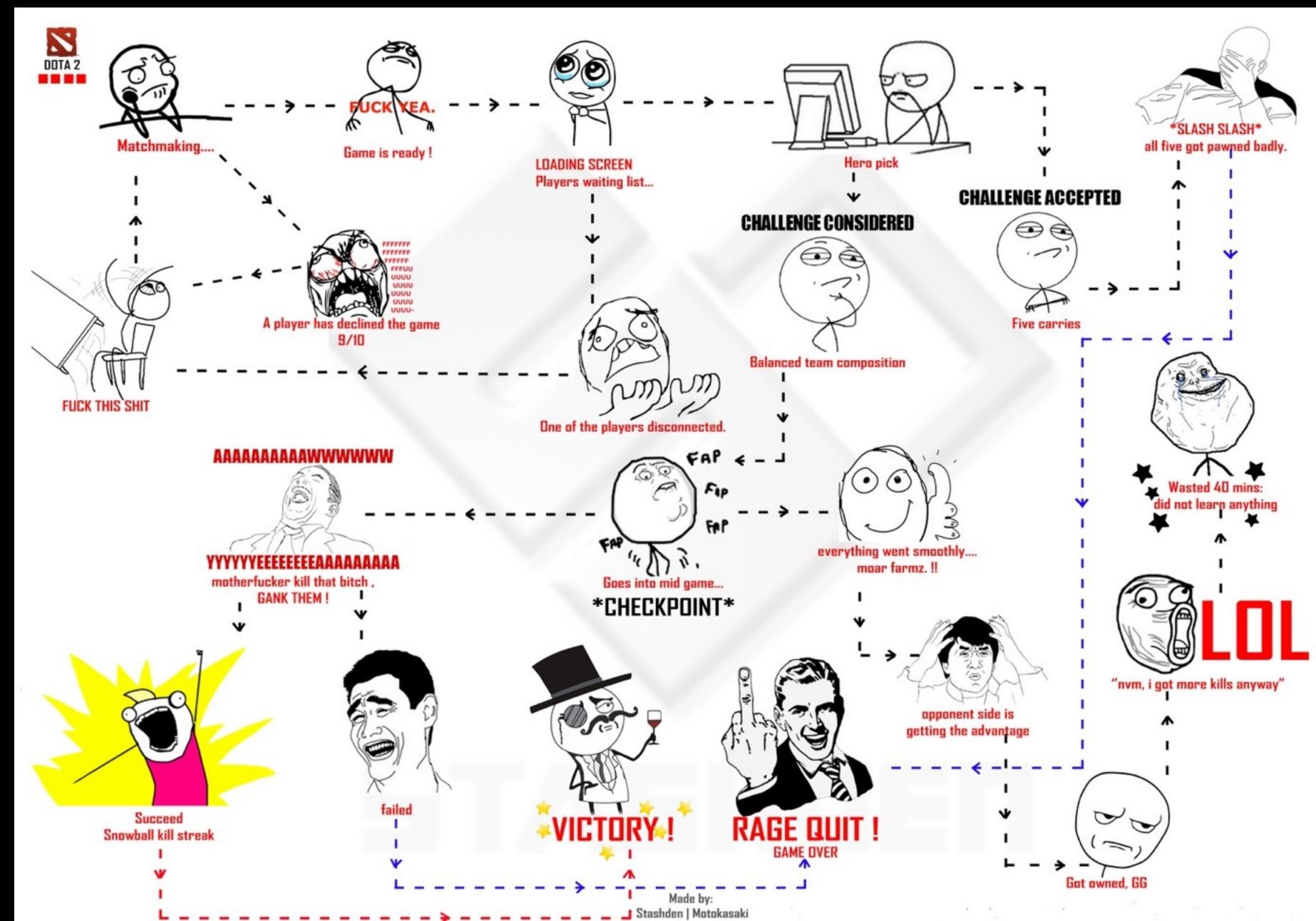
Backbone is Awesome

Philosophically, Backbone is an attempt to structuring (models and collections) and primitives that are generally useful when building web applications with JavaScript



Fast, interactive, responsive interfaces Organized code, separation of interests Lightweight, built to be extended

Should You Use Backbone?



http://backbonejs.org/#examples -Rdio, Hulu, Gawker, Foursquare, Disqus, Khan Academy, Basecamp, Stripe, AirBnB, Pandora, Code School, CloudApp, Trello, Jetpack and on and on...

Backbone in WordPress core...





Backbone in WordPress Core

Backbone Basics



Models

Backbone Basics

Collections

Backbone Basics



Miews

More Backbone Basics

Templating, Events, Routes, History Data: bootstrapping & fetching

- wp send json, wp.template, wp.Backbone.view
- rtranient api
- remote api
- ► nonces
- wp_ajax_(action)
- WP JSON REST API

wp localize script

WordPress and Backbone



Underscore is Awesome

Timing functions: .memoize, .throttle, .debounce, _.once, _.delay, _.defer


Utility: ______.extend, _____.defaults

http://underscorejs.org/

- Collection functions: __.map, __.where, __.pluck, __.filter

Underscore Examples







Coding Backbone is fun!

- Great docs and annotated source code
- Easy to get started, small or large projects
- Straightforward and extendable
- Code structure great for collaborating
- Templates, data binding



- Internationalization & Localization - Accessibility

No JavaScript! (nois)

Challenges & Considerations

FDEMO 1 - Display a post • Uses View, Model and wp.template - Pulls post data from the WP REST API

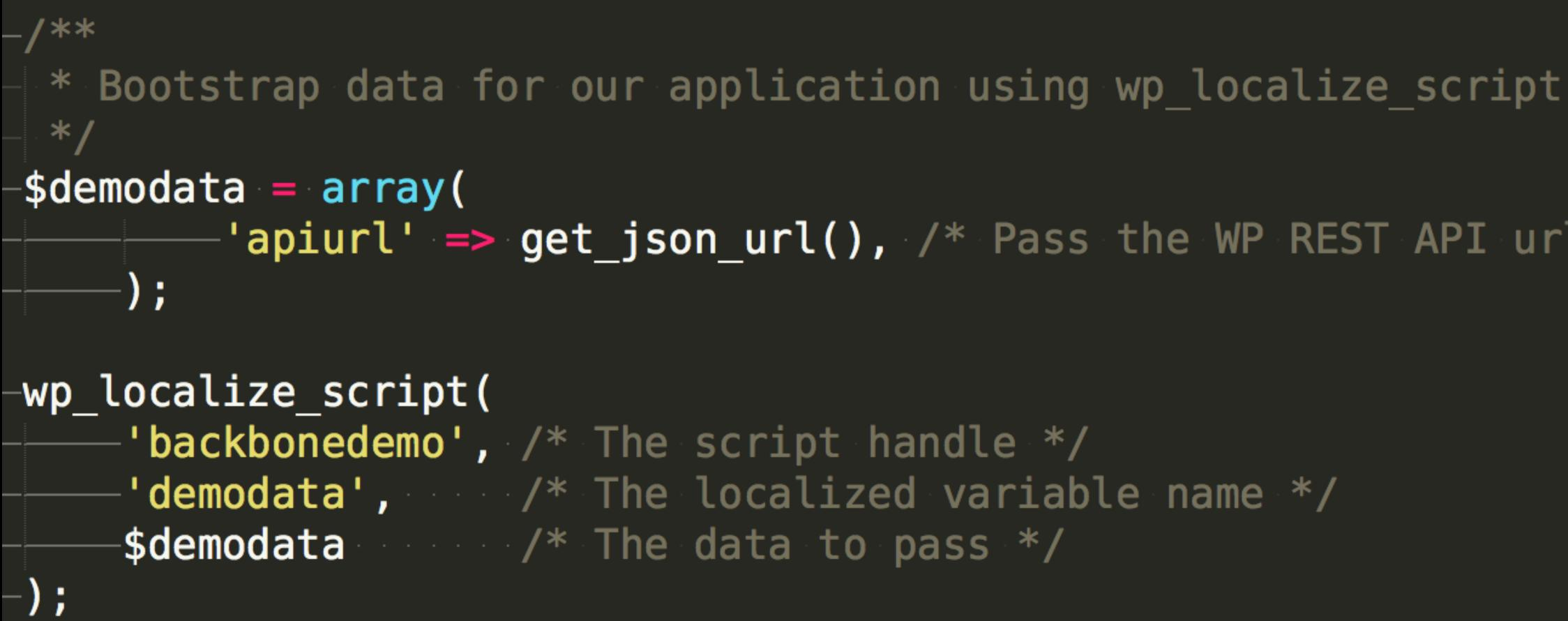
Building a Simple App

Template <!-- Main placeholder div to inject into -->

<div class="backbonedemo"></div>

<!-- Demo post template --> <script id="tmpl-backbonedemo-post" type="text/html"> -<!--> <div class="backbonedemo-post-container"> <diy class="hackhonedemo-nost-title"> <h2>{{ data.title }}</h2> </div> <div class="backbonedemo-post-content"> -{{ data.content }} </div>

Bootstrap Data




-'apiurl' => get json url(), /* Pass the WP REST API url */



Post Model * MODELS */ bbdemo.model.PostModel = Backbone.Model.extend({

- * Override the default sync method to call our custom API endpoint. */ sync: function(method, model, options) { console.log('bbdemo.model.PostModel::sync'); ′** * Adjust the sync url: set to our api url, Post ID 1. */ -options.url = demodata.apiurl + 'posts/1';
 - ** * Pass back to the default handler. */ return Backbone.sync(method, model, options);



```
ID: 1,

title: "Hello world!",

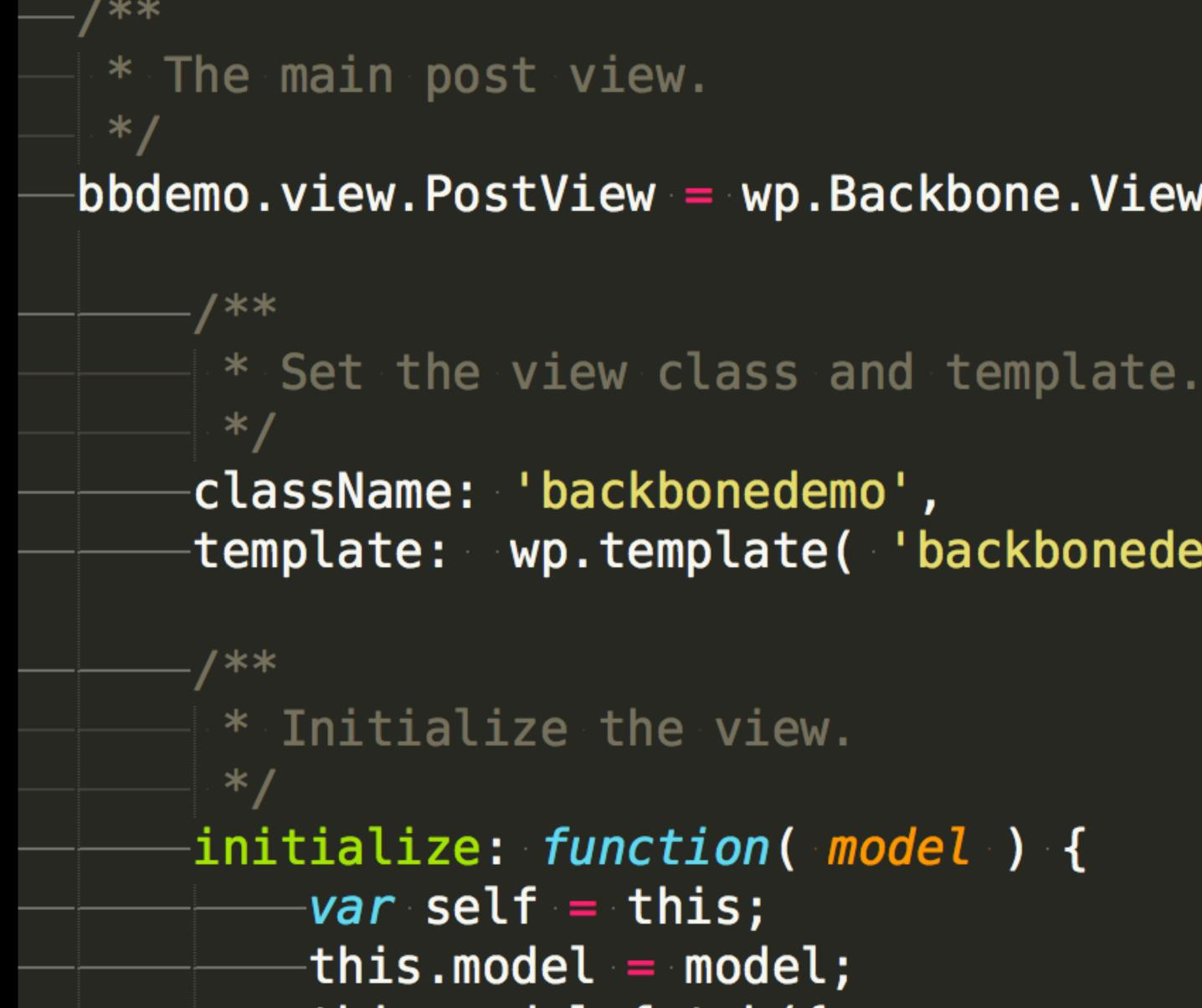
status: "publish",

ISON REST API
 type: "post",
▶ author: {...},
 constructio interrete. Torquatus, is qui consul cum Cn. Cur id non ita fit? Quod idem cum vestri
 nunc quidem quod eam tuetur, ut de vite potissimum loquar, est id extrinsecus;",
 parent: null,
 link: http://wp.localhost/?p=1,
 date: "2015-03-14T19:49:25",
 modified: "2015-03-15T20:16:00",
 format: "standard",
 slug: "hello-world",
 guid: http://wp.localhost/?p=1,
 Lorem ipsum dolor sit amet, consectetur adipiscing elit. Sapiens autem semper beatus est et est
 constructio interrete. Torquatus, is qui consul cum Cn. Cur […]\n",
 menu order: 0,
 comment_status: "open",
 ping_status: "open",
 sticky: false,
 date_tz: "UTC",
 date_gmt: "2015-03-14T19:49:25",
 modified_tz: "UTC",
 modified gmt: "2015-03-15T20:16:00",
> meta: { ... },
 featured_image: null,
terms: { ... }
```

{

content: "Welcome to WordPress. This is your first post. Edit or delete it, then start blogging!\r \n\r\nLorem ipsum dolor sit amet, consectetur adipiscing elit. Sapiens autem semper beatus est et est aliquando in dolore; An eum discere ea mavis, quae cum plane perdidiceriti nihil sciat? Duo Reges: faciant, non satis magnam tribuunt inventoribus gratiam. Tibi hoc incredibile, quod beatissimum. Et

excerpt: "Welcome to WordPress. This is your first post. Edit or delete it, then start blogging! aliquando in dolore; An eum discere ea mavis, quae cum plane perdidiceriti nihil sciat? Duo Reges:

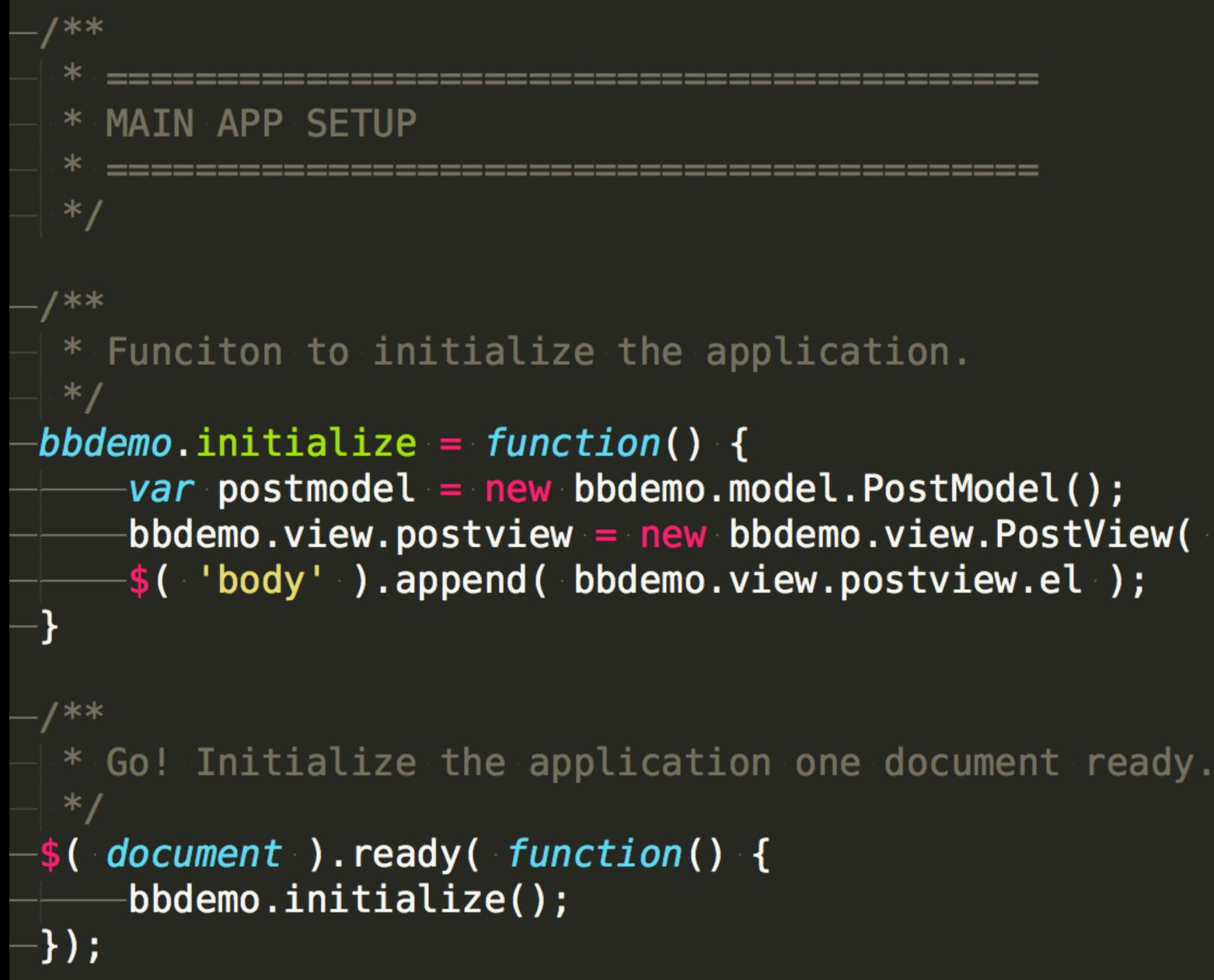




-bbdemo.view.PostView = wp.Backbone.View.extend({

template: wp.template('backbonedemo-post'),

Initialization



```
-bbdemo.view.postview = new bbdemo.view.PostView( postmodel );
```

Result

Hello world!

Welcome to WordPress. This is your first post. Edit or delete it, then start blogging! Lorem ipsum dolor sit amet, consectetur adipiscing elit. Sapiens autem semper beatus est et est aliquando in dolore; An eum discere ea mavis, quae cum plane perdidiceriti nihil sciat? Duo Reges: constructio interrete. Torquatus, is qui consul cum Cn. Cur id non ita fit? Quod idem cum vestri faciant, non satis magnam tribuunt inventoribus gratiam. Tibi hoc incredibile, quod beatissimum. Et nunc quidem quod eam tuetur, ut de vite potissimum loquar, est id extrinsecus;

Result

post temptate <script id="tmpl-backbonedemo-post" type="text/html"> -<!--> div class="backbonedemo-post-container"> <div class="backbonedemo-post-title"> -**<**h2**>**{{ data.title }}</h2> </div> <div class="backbonedemo-post-content"> -{{ data.content }} </div> </script>




DEMO 2

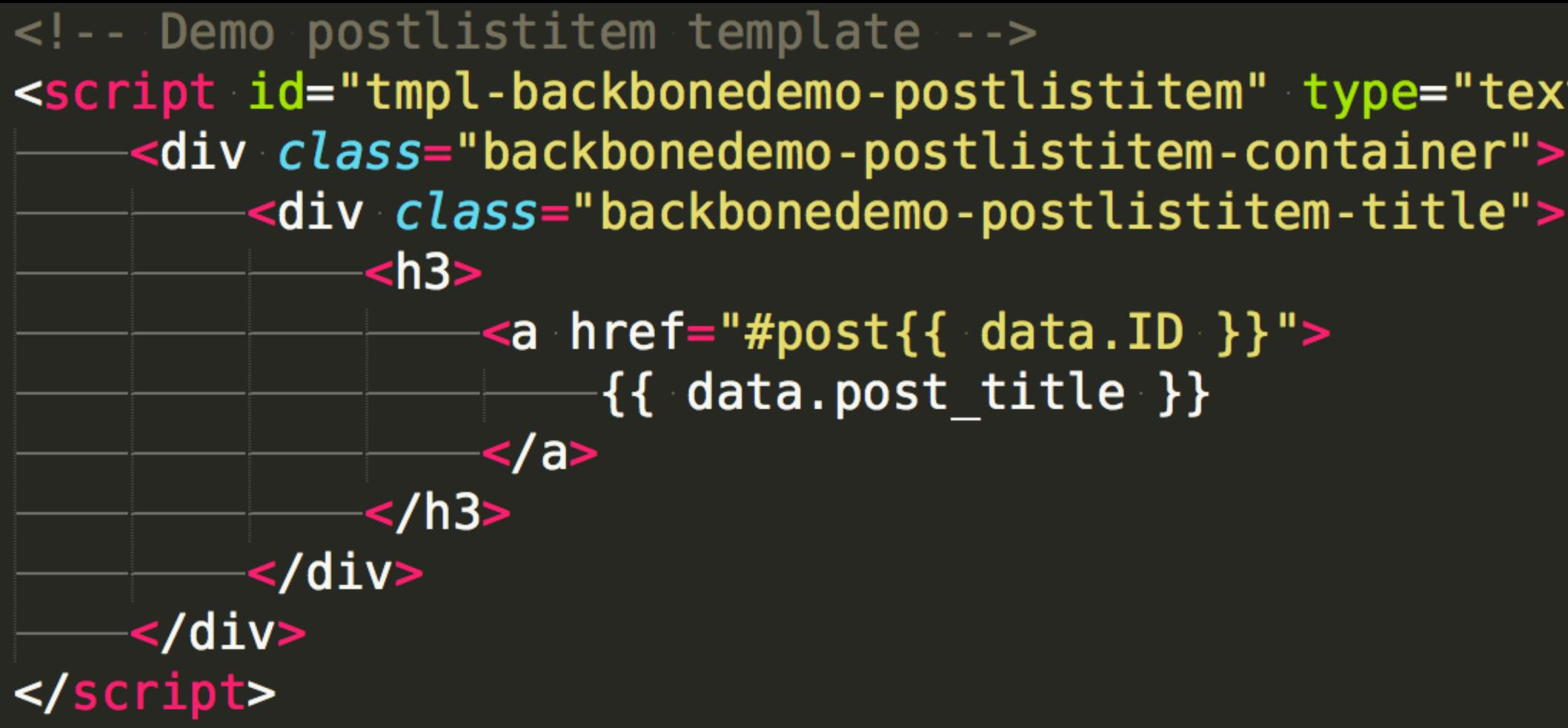
Click post to load post via the WP REST API Uses Collection to handle all posts Uses same view from Demo1 for detail view Uses Router and History to handle routing



- Display a post list using bootstrapped data, a template and view



Template



<script id="tmpl-backbonedemo-postlistitem" type="text/html"> <div class="backbonedemo-postlistitem-title">

 {{ data.post title }}



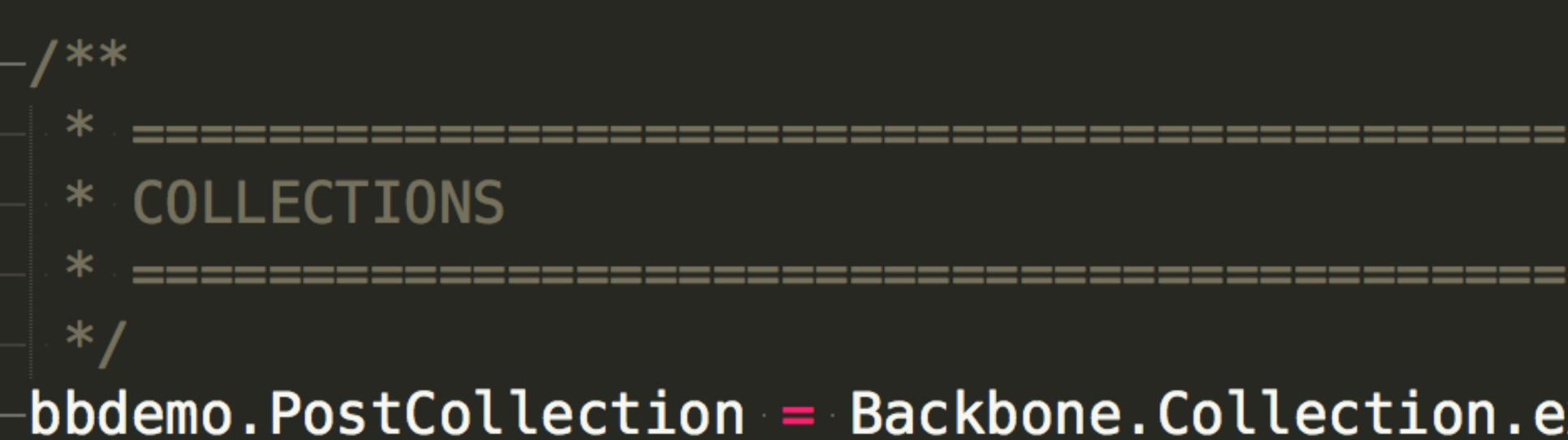
Bootstrap Data

\$post data = get posts(array('posts per page' => 10, -'no count posts' => true, -) ·); \$demodata = array(-'posts' => \$post data,);

'apiurl' => get json url(), /* Pass the WP REST API url *



Post Collection



bbdemo.PostCollection = Backbone.Collection.extend({});



Post Collection View

bbdemo.PostCollectionView = wp.Backbone.View.extend({

- * Set the view class and template. */
- className: 'backbonedemo', template: wp.template('backbonedemo-postlistitem'),
 - * Initialize the view. */

**

initialize: function(postCollection) { this.postCollection = postCollection; -this.render();



Router

refresh: function(id) { var self = this;

J /

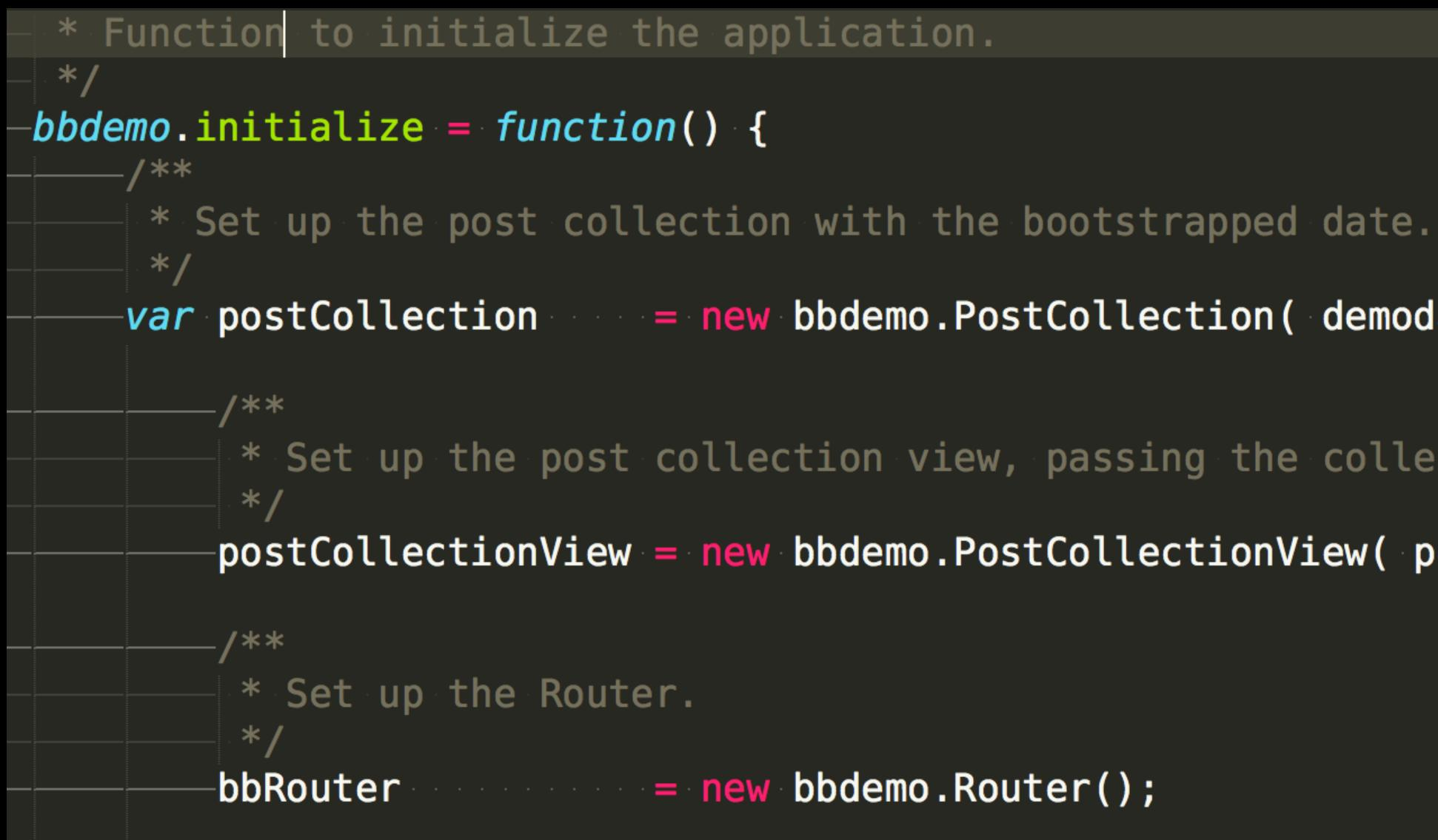
*/

this.model.fetch({ success: function() { self.render();

* Handle the postRoute callback - show the post.

this.model = new bbdemo.model.PostModel(id);

Initialization



- -var postCollection = new bbdemo.PostCollection(demodata.posts),
 - * Set up the post collection view, passing the collection.
 - postCollectionView = new bbdemo.PostCollectionView(postCollection),



Result

Add some moar!

DEMO 3

Like Demo 2, now with editing

-Writes data back to WordPress via the WP REST API

Make Content Editable

<!-- Demo post template --> <script id="tmpl-backbonedemo-post" type="text/html"> -<!-- Post --> -<div class="backbonedemo-post-container" > <div class="backbonedemo-post-title"> -<h2 contenteditable="true">{{ data.title.rendered }}</h2> </div> <div class="backbonedemo-post-content" contenteditable="true"> {{{ data.content.rendered }}} </div> /div> </script>



Handle Edit Events

-contentEditableChange: function() {

- titleFieldContent = titleField.html(), contentFieldContent = contentField.html();
- * Save the post if anything has changed. */
- contentFieldContent) {

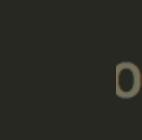
* Update the stored title/content so we know when its changed. */

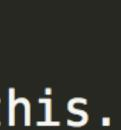
this.titleFieldContent = titleFieldContent; this.contentFieldContent = contentFieldContent;

contentField = this.\$el.find('.backbonedemo-post-content'),

-if (titleFieldContent !== this.titleFieldContent | contentFieldContent !== this.







Hello World

Post 7

1

- Post 6
- Post 5
- Post 4
- Post 3

Hello World

Welcome to WordPress. This is your first post. Edit or delete it, then start blogging!

Great!



 Backbone driven plugin to display user directory

Grabs data by scraping WordCamp attendee page

Data stored in CPT, passed via JSON REST API

Search feature, grid and detail views

More complex

Search	Found: 697		
Aaron Brazell @technosailor	Aaron Jorbin @aaronjorbin	Abbe Eckstein	Abisa Nam
Adam Buckeridge	Adam Chlan	Adam Colon	Adam Kranitz
@adambuckeridge	@AdamChlan		@adamkranitz
Adam Mastropaolo @CIXdesigns109	Adam Silverstein @roundearth	Aileen Caroline Kjær	Alaina Castillo
Alan Bergstein	Alan Cutting	Alan Karamehmedovic @alan_techjobs	Albert Agbayani
Alex Bieber	Alex Cancado	Alex Hon	Alexander Prestmo
	@acancado	@ironpaperweight	@aprestmo
Alexandra Lee Delgado	Alexis Bellido @alexisbellido	Alison Macintyre	Aliya Scribner
Allan Cole	Allan Pearlman	Allison Glass	Allison Levine
@themesupplyco	@allanpearlman		@allilevine
Allyson Curtis	Alwina Oyewoleturner	Alx Block	Amanda Crossen
@7ofSevenCC	@msjisola	@alxblock	
Amanda McCormick	Amanda Nunez	Amelia Power	Amir Andalibi
@amandamccormick	@amandanunez	@apowerdesign	

https://github.com/adamsilverstein/backbone-directory

Start Using Backbone

Yum, Pie!

Simple concepts, easy to start

Fast and lightweight

Flexible and extendible

Used extensively in WordPress core





- Saved assembly code onto cassettes
- Good at JavaScript & bug squashing ullet
- Love contributing to WordPress Core
- WP Revisions Component Maintainer
- Senior Web Engineer at 10up

http://tunedin.net/ • @roundearth • adam@10up.com

About



Adam Silverstein





Resources

Great resources to extend Backbone:

- Some highlights, lots of data binding and: * http://exosjs.com/
- * https://github.com/jhudson8/react-backbone
- * https://github.com/jeromegn/Backbone.localStorage * https://github.com/andreypopp/backbone.projections * https://github.com/adamrneary/backbone-memoize * <u>https://github.com/gsamokovarov/grunt-init-backbone-plugin</u>

- * https://github.com/jashkenas/backbone/wiki/Extensions,-Plugins,-Resources



Resources

- Backbone <u>http://backbonejs.org/</u>
- Underscore <u>http://underscorejs.org/</u>
- Code School Backbone course <u>https://www.codeschool.com/</u> paths/javascript#backbone-js
- Developing Backbone Applications <u>https://</u> www.codeschool.com/paths/javascript#backbone-js
- JSON REST API <u>https://wordpress.org/plugins/json-rest-api/</u> & https://github.com/WP-API/WP-API
- TLC Transients github.com/markjaquith/WP-TLC-Transients
- wp.Backbone.View/Subview http://wordpress.tv/2014/11/03/ mark-jaquith-backbone-views-in-wordpress/
- Demo Code: <u>https://github.com/adamsilverstein/backbone-demo</u>

Building Better JavaScript Applications

